
### 39 Steps to Better Screenwriting

Screenwriting is an art form that requires a unique blend of creativity, technical skill, and storytelling prowess. Whether you're a novice screenwriter or an experienced professional, there's always room for improvement. This comprehensive guide will provide you with 39 essential steps to help you elevate your screenwriting craft and create screenplays that captivate audiences.



## 39 Steps to Better Screenwriting: A Practical Guide to Improving Your Screenplay by Paul Curry

★ ★ ★ ★ 5 out of 5

Language : English

File size : 2078 KB

Text-to-Speech : Enabled

Enhanced typesetting: Enabled

Word Wise : Enabled

Print length : 132 pages

Screen Reader : Supported



#### **Step 1: Develop a Strong Concept**

Every great screenplay starts with a strong concept. This is the foundation upon which your entire story will be built. Your concept should be unique, compelling, and marketable. It should have the potential to resonate with audiences on a deep level.

#### **Step 2: Create Compelling Characters**

Your characters are the heart and soul of your screenplay. They should be well-developed, believable, and relatable. Audiences should care about your characters and their journey. Take the time to develop their motivations, backstory, and relationships.

#### **Step 3: Structure Your Story**

A well-structured screenplay has a clear beginning, middle, and end. The plot should be engaging, with rising action, conflict, climax, falling action, and resolution. Use a story structure template to help you organize your screenplay.

#### **Step 4: Write Effective Dialogue**

Dialogue is one of the most important tools in a screenwriter's arsenal. It should be natural, believable, and revealing. Avoid exposition and cliches. Instead, use dialogue to advance the plot, develop characters, and create tension.

#### **Step 5: Create a Captivating World**

The world of your screenplay is just as important as your characters and plot. It should be immersive, believable, and visually interesting. Use sensory details to bring your world to life and create a sense of place.

#### **Step 6: Develop Conflict and Tension**

Conflict is the driving force of any screenplay. It's what makes your story interesting and keeps audiences engaged. Create strong conflicts between your characters and within their inner lives.

#### **Step 7: Build Suspense and Tension**

Suspense and tension are essential elements of any screenplay. They keep audiences on the edge of their seats and invested in the story. Use foreshadowing, pacing, and emotional manipulation to create suspense and tension.

#### **Step 8: Write Action Sequences**

Action sequences can be a great way to add excitement and tension to your screenplay. However, it's important to write them effectively. Keep your action sequences clear, concise, and visually interesting.

#### **Step 9: Create Transitions**

Transitions are used to connect scenes and move the story forward. They can be simple or complex, overt or subtle. Use transitions to create a smooth and cohesive flow for your screenplay.

#### **Step 10: Rewrite and Polish Your Script**

Rewriting is an essential part of the screenwriting process. It allows you to refine your story, characters, and dialogue. Take the time to rewrite and polish your script multiple times until it's the best it can be.

#### Step 11: Get Feedback

Once you've finished a draft of your screenplay, it's important to get feedback from others. This could include friends, family, writing groups, or screenwriting mentors. Feedback can help you identify areas for improvement and make your screenplay even stronger.

#### **Step 12: Enter Screenwriting Competitions**

Screenwriting competitions can be a great way to get your screenplay noticed by industry professionals. There are many different competitions available, so do your research and choose the ones that are the best fit for your script.

#### **Step 13: Network with Industry Professionals**

Networking is essential for any screenwriter. Attend industry events, meet with producers, agents, and other screenwriters. The more people you know, the more likely you are to get your screenplay noticed.

#### **Step 14: Write a Query Letter**

A query letter is a one-page document that you use to introduce your screenplay to agents and producers. It should be concise, attention-grabbing, and free of typos.

#### **Step 15: Format Your Screenplay**

Your screenplay should be formatted according to industry standards. This includes using the correct font, margins, and page layout. There are many software programs available that can help you format your screenplay.

#### **Step 16: Study Screenwriting**

The best way to improve your screenwriting skills is to study screenwriting. Read screenplays, watch movies, and take screenwriting classes. The more you learn about the craft, the better your screenplays will become.

#### **Step 17: Develop Your Writing Style**

Every screenwriter has their own unique writing style. Don't try to imitate someone else's style. Instead, focus on developing your own voice and

style. Your writing should be clear, concise, and engaging.

#### **Step 18: Be Persistent**

Screenwriting is a tough business. It takes time and effort to break in. Don't get discouraged if you don't get your screenplay produced right away. Keep writing, keep networking, and keep submitting your work.


#### **Step 19: Write for the Audience**

When you're writing a screenplay, it's important to keep the audience in mind. What do they want to see? What will they find entertaining? Write a screenplay that will appeal to your target audience.

#### Step 20: Don't Give Up

Screenwriting is a challenging but rewarding profession. If you have a passion for storytelling, don't give up on your dream. Keep writing, keep learning, and keep networking. Eventually, your hard work will pay off.

These 39 steps will help you improve your screenwriting skills and create screenplays that captivate audiences. Remember, screenwriting is a craft that takes time and practice to master. Don't get discouraged if you don't become an overnight success. Just keep writing, keep learning, and never give up on your dream.



## 39 Steps to Better Screenwriting: A Practical Guide to Improving Your Screenplay by Paul Curry

★★★★ 5 out of 5

Language : English

File size : 2078 KB


Text-to-Speech : Enabled

Enhanced typesetting : Enabled

Word Wise : Enabled


Print length : 132 pages Screen Reader : Supported





# Acrylics Unleashed: Exploring the Creative Potential of Acrylics with Glyn Macey

Welcome to the vibrant world of acrylics, a medium that captivates the imagination with its versatility, expressiveness, and infinite...



# Judge This: The Unforgettable Book Covers of Chip Kidd

Chip Kidd is one of the most influential book cover designers of our time. His work is characterized by its wit, intelligence, and originality. He has designed...