
How To Direct A Dance Drill Team: A Comprehensive Guide



How to Direct a Dance/Drill Team: Practical Ideas and Resources for the Dance/Drill Team Director

🚖 🚖 🚖 🚖 🗧 5 out of 5			
Language	: English		
File size	: 858 KB		
Text-to-Speech	: Enabled		
Screen Reader	: Supported		
Enhanced types	etting: Enabled		
Word Wise	: Enabled		
Print length	: 138 pages		
Lending	: Enabled		



Are you passionate about dance and want to share your love of it with others? Directing a dance drill team can be a rewarding and challenging experience. This guide will provide you with everything you need to know to get started, from the basics of directing to more advanced techniques.

The Basics of Directing

Before you can start directing a dance drill team, it is important to understand the basics. This includes:

- Knowing the dance terminology. This includes the names of the steps, positions, and formations.
- Understanding the music. You need to be able to count the music and understand the rhythm and tempo.

 Developing a vision for the dance. What do you want the dance to look like? What story do you want to tell?

Once you have a solid understanding of the basics, you can start putting together your dance.

Creating a Dance

The first step in creating a dance is to choose the music. The music should be appropriate for the age and skill level of your team. It should also be something that you and your team enjoy dancing to.

Once you have chosen the music, you can start choreographing the dance. This involves creating the steps, positions, and formations. When choreographing the dance, keep in mind the following:

- The skill level of your team. Make sure the dance is challenging enough to keep your team engaged, but not so difficult that they get discouraged.
- The size of your team. The dance should be able to accommodate the number of dancers on your team.
- The space you have available. Make sure the dance can be performed in the space you have available.

Once you have choreographed the dance, you need to teach it to your team. This can be done in a variety of ways, such as:

- Breaking the dance down into smaller sections.
- Using mirrors so that your team can see themselves.

Providing verbal and physical cues.

Be patient and encouraging when teaching your team the dance. It takes time and practice to learn a new dance.

Directing the Dance

Once your team has learned the dance, you need to direct them when they perform it. This involves:

- **Counting the music.** This will help your team stay on time.
- **Giving cues.** Cues can be verbal, physical, or visual.
- Motivating your team. Keep your team engaged and focused.


Directing a dance drill team can be a lot of work, but it is also a lot of fun. By following the tips in this guide, you can help your team reach their full potential.

Additional Tips

Here are a few additional tips for directing a dance drill team:

- Be organized. Keep track of your music, choreography, and costumes.
- **Be patient.** It takes time to build a successful dance drill team.
- Be positive. Your team will feed off of your enthusiasm.
- Have fun! Directing a dance drill team should be a enjoyable experience for you and your team.


With a little hard work and dedication, you can help your dance drill team achieve great things.



How to Direct a Dance/Drill Team: Practical Ideas and Resources for the Dance/Drill Team Director


🚖 🚖 🚖 🊖 5 ou	t	of 5
Language	:	English
File size	:	858 KB
Text-to-Speech	:	Enabled
Screen Reader	:	Supported
Enhanced typesetting	:	Enabled
Word Wise	:	Enabled
Print length	:	138 pages
Lending	:	Enabled

DOWNLOAD E-BOOK 📜



Acrylics Unleashed: Exploring the Creative Potential of Acrylics with Glyn Macey

Welcome to the vibrant world of acrylics, a medium that captivates the imagination with its versatility, expressiveness, and infinite...



Judge This: The Unforgettable Book Covers of Chip Kidd

Chip Kidd is one of the most influential book cover designers of our time. His work is characterized by its wit, intelligence, and originality. He has designed...