
## The Ultimate Guide to Income Writing: How to Write for Profit, Free

In the digital age, the ability to write effectively is a valuable skill that can open doors to numerous income-generating opportunities. Income writing, also known as freelance writing, content writing, or copywriting, involves creating written content for businesses, organizations, and individuals in exchange for payment.



# Kindle Income: Book Writing Guide for Profit. Write Free Book Series by Alex Foster ★ ★ ★ ★ ★ ▲ 4.4 out of 5 Language

Language	: English
File size	: 1876 KB
Text-to-Speech	: Enabled
Screen Reader	: Supported
Enhanced typesetting : Enabled	
Word Wise	: Enabled
Print length	: 24 pages
Lending	: Enabled



If you have a passion for writing and a knack for crafting engaging content, income writing can be a fulfilling and lucrative career path. However, breaking into the industry and establishing yourself as a successful income writer requires a combination of knowledge, skills, and effective strategies.

#### **Chapter 1: Understanding Income Writing**

#### What is Income Writing?

Income writing is the practice of creating written content for clients who pay for your services. This content can take various forms, including:

- Website content (e.g., landing pages, blog posts, articles)
- Social media content (e.g., posts, tweets, ads)
- Email marketing content (e.g., newsletters, promotional emails)
- Technical writing (e.g., white papers, case studies)
- Copywriting (e.g., sales letters, brochures, website copy)

#### **Benefits of Income Writing**

Income writing offers numerous benefits, including:

- Flexibility: You set your own hours and work from anywhere with an internet connection.
- Earning potential: Experienced income writers can earn substantial incomes.
- Growth opportunities: You can develop your skills, specialize in specific niches, and expand your client base over time.
- Job satisfaction: You can use your writing abilities to make a difference in the world and help businesses succeed.

#### **Chapter 2: Getting Started as an Income Writer**

#### **Building Your Skills**

To become a successful income writer, you need strong writing skills, including:

- Clear and concise writing: Your content should be easy to understand and free of grammatical errors.
- Storytelling abilities: You should be able to captivate readers and evoke emotions through your writing.
- Keyword optimization: You need to understand SEO and be able to optimize your content for search engines.
- Understanding of different writing styles: You should be able to adapt your writing style to suit the needs of different clients and niches.

#### **Creating Your Portfolio**

Once you have developed your skills, create a portfolio that showcases your best work. This could include samples of your writing from personal projects, guest posts, or freelance assignments. Your portfolio should be tailored to the types of writing you want to do.

#### **Finding Clients**

There are numerous ways to find clients as an income writer, including:

- Freelance marketplaces: Upwork, Fiverr, and Freelancer are popular platforms for finding freelance writing jobs.
- Networking: Attend industry events, join professional organizations, and connect with potential clients on social media.
- Cold emailing: Reach out to businesses and organizations that could benefit from your writing services.
- Content marketing: Create valuable content on your own blog or website to attract potential clients.

#### **Chapter 3: Effective Income Writing**

#### **Understanding Your Clients' Needs**

The key to successful income writing is understanding your clients' needs. Before you start writing, take the time to:

- Define the target audience: Who are you writing for?
- Identify the purpose of the content: What do you want the readers to do?
- Research the topic: Ensure that you have a thorough understanding of the subject matter.

#### Writing Engaging Content

To write engaging content, focus on:

- Writing a compelling headline: Grab the reader's attention from the start.
- Creating a strong : Hook the reader and make them want to read more.
- Using clear and concise language: Make your content easy to understand.
- Adding value to the reader: Provide useful information or insights that solve their pain points.
- Using storytelling techniques: Use anecdotes, examples, and case studies to make your content more relatable.

#### **Optimizing for SEO**

If you want your content to rank well in search engines, it is essential to optimize it for SEO. This involves:

- Keyword research: Identify relevant keywords that potential clients are searching for.
- On-page optimization: Include keywords in your title, headings, and body copy.
- Link building: Acquire backlinks from reputable websites to improve your website's authority.

#### **Chapter 4: Business Aspects of Income Writing**

#### **Setting Your Rates**

Determining your rates as an income writer depends on factors such as:

- Experience: New writers typically charge less than experienced writers.
- Skillset: Writers with specialized skills or knowledge can command higher rates.
- Market demand: Rates can vary depending on the type of writing and the industry you work in.

#### **Invoicing and Payment**

Establish a clear invoicing and payment process to ensure timely and hassle-free transactions. This includes:

 Creating invoices: Use a professional invoice template that includes your payment terms.

- Requesting payments: Politely remind clients about unpaid invoices.
- Accepting payment: Offer multiple payment options to make it convenient for clients.

#### **Marketing Yourself**

To build your income writing business, you need to market yourself effectively. This includes:

- Creating a website: Showcase your portfolio, services, and contact information.
- Networking: Attend industry events and connect with potential clients on LinkedIn.
- Content marketing: Create valuable content to attract potential clients and demonstrate your expertise.


Income writing can be a rewarding career that allows you to earn a living ng what you love. By following the strategies outlined in this guide, you can develop your skills, find clients, and create high-quality content that drives results. Remember, success in income writing requires consistent effort, dedication, and a genuine passion for writing.

#### **Additional Tips:**

- Join professional organizations: This can provide you with networking opportunities and access to resources.
- Seek feedback: Ask clients or colleagues to review your work and provide constructive criticism.

- Stay up-to-date: Keep abreast of the latest trends in writing, SEO, and digital marketing.
- Be patient: Building a successful income writing business takes time and effort.

Embark on the journey to income writing today and unlock the potential to earn from your writing skills.




Kindle Income: Book Writing Guide for Profit. Write Free Book Series by Alex Foster Language : English File size : 1876 KB Text-to-Speech : Enabled Screen Reader : Supported Enhanced typesetting : Enabled Word Wise : Enabled Print length : 24 pages

Lending


DOWNLOAD E-BOOK 🔀

: Enabled



#### Acrylics Unleashed: Exploring the Creative Potential of Acrylics with Glyn Macey

Welcome to the vibrant world of acrylics, a medium that captivates the imagination with its versatility, expressiveness, and infinite...



### Judge This: The Unforgettable Book Covers of Chip Kidd

Chip Kidd is one of the most influential book cover designers of our time. His work is characterized by its wit, intelligence, and originality. He has designed...